

Presentation

Robert Sheptun



CDM:

Software Engineer / Manager

VFPS:

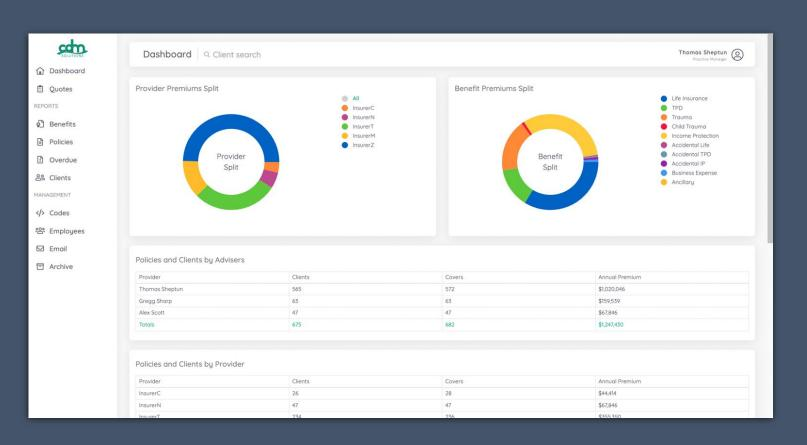
Financial Adviser

What is CDM Solutions?





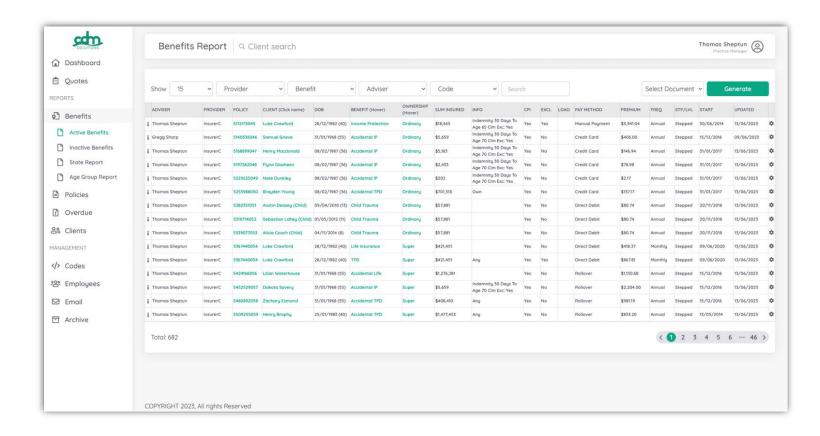
Summary of your business



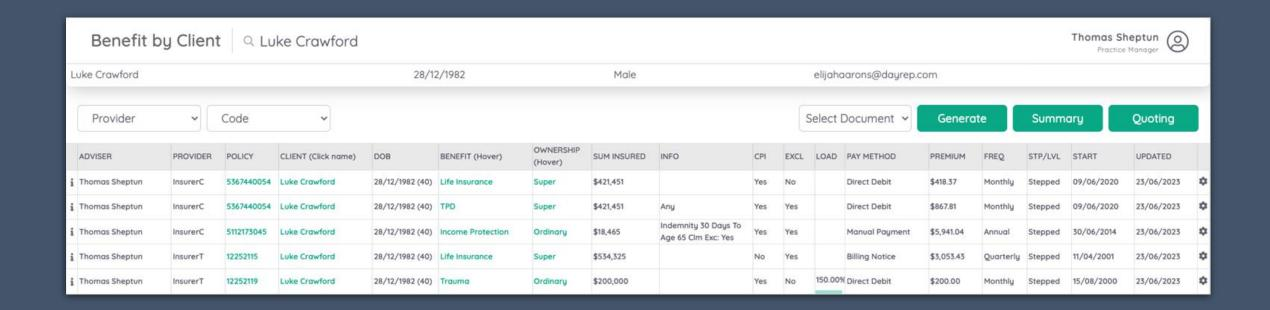
- Provider premiums split
- Benefit premiums split
- Policies and clients by adviser/provider
- Annual premiums
- Sums insured

Benefits

- Policy ownership
- Filter by number, provider, benefits, adviser code.

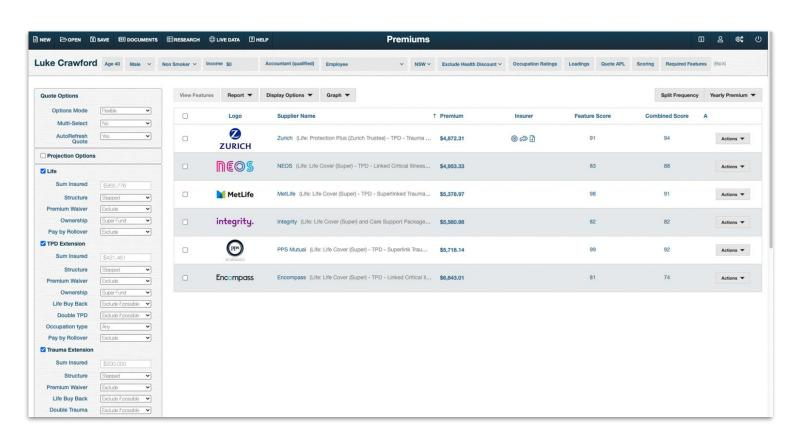


Look up a specific client




- Client's policies across different providers
- Summary of total insurance position

Integrated quoting tool



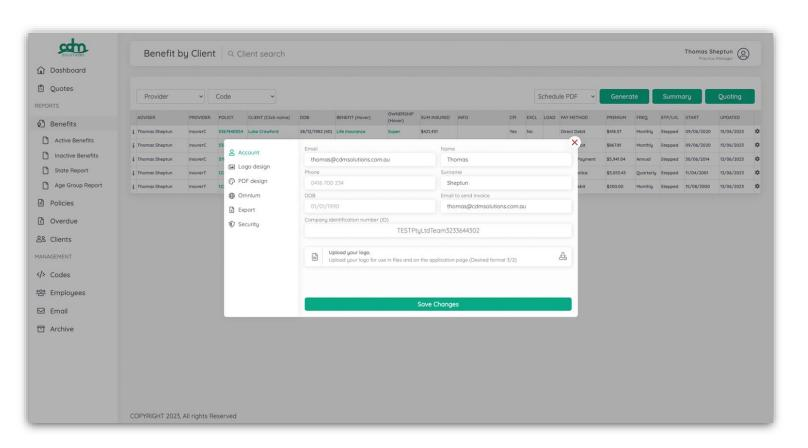
- Adjust your quote as you need
- One-click existing policy comparison
- Complete research tool

Policy summary



- Choose one of many formats (PDF; DOCX)
- Instant access to client's policy summary
- Customise by adding your logo/colors
- Reach out and make it your way

Settings



- Upload your logo
- Customise existing summary policy template
- Customise Omnium pre-population
- Customise excel exports
- Security settings

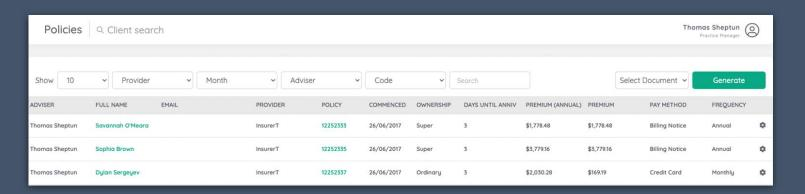
State report

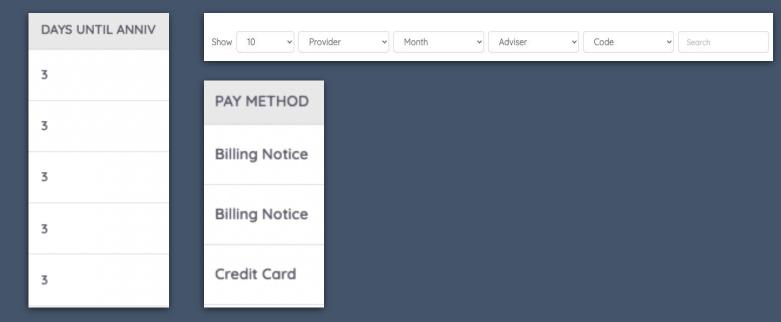
State	Clients	Covers	Life Insurance	TPD	Trauma	Child Trauma	Income Protection	Accidental Life	Accidental TPD	Accidental IP	Business Expense	Premium
ACT	4	4	\$2,788,911	\$0	\$0	\$100,000	\$10,564	\$0	\$0	\$0	\$0	\$11,611.37
NSW	186	177	\$65,120,035	\$26,786,742	\$5,274,497	\$2,367,299	\$248,386	\$0	\$1,477,453	\$9,229	\$0	\$267,699.45
VIC	512	394	\$105,302,396	\$59,475,052	\$18,000,560	\$3,162,591	\$436,361	\$6,432,914	\$2,511,408	\$40,019	\$29,994	\$774,729.99
QLD	0	0	\$0	\$0	\$0	\$0	\$0	\$0	\$0	\$0	\$0	\$0.00
TAS	2	2	\$1,340,096	\$0	\$0	\$100,000	\$0	\$0	\$0	\$0	\$0	\$1,138.03
WA	117	92	\$35,395,737	\$13,605,360	\$3,406,055	\$448,510	\$92,266	\$100,000	\$0	\$0	\$0	\$172,534.35
SA	0	0	\$0	\$0	\$0	\$0	\$0	\$0	\$0	\$0	\$0	\$0.00
NT	0	0	\$0	\$0	\$0	\$0	\$0	\$0	\$0	\$0	\$0	\$0.00
Unknown	12	13	\$7,969,057	\$3,790,261	\$0	\$200,000	\$19,952	\$0	\$0	\$0	\$0	\$19,717.30

Age group report

Age Group	Clients	Covers	Life Insurance	TPD	Trauma	Child Trauma	Income Protection	Accidental Life	Accidental TPD	Accidental IP	Business Expense	Premium
1-10	27	27	\$0	\$0	\$0	\$2,497,377	\$0	\$0	\$0	\$0	\$0	\$4,685.53
11-20	54	50	\$0	\$0	\$0	\$3,631,321	\$0	\$0	\$0	\$0	\$0	\$6,783.27
21-30	13	8	\$1,337,114	\$1,337,114	\$0	\$0	\$3,125	\$0	\$0	\$0	\$0	\$2,345.23
31-40	172	175	\$55,479,133	\$27,310,607	\$6,443,042	\$59,702	\$171,827	\$2,321,993	\$3,458,901	\$24,865	\$0	\$164,528.26
41-50	294	259	\$107,556,589	\$55,409,716	\$14,809,436	\$190,000	\$419,103	\$2,613,090	\$0	\$13,065	\$0	\$431,342.10
51-60	166	133	\$44,219,987	\$19,415,496	\$5,196,039	\$0	\$210,905	\$1,276,281	\$408,410	\$11,318	\$29,994	\$501,041.05
61-70	34	27	\$8,284,433	\$184,482	\$232,594	\$0	\$2,568	\$321,550	\$121,550	\$0	\$0	\$113,227.56
71-80	3	3	\$1,038,975	\$0	\$0	\$0	\$0	\$0	\$0	\$0	\$0	\$23,477.49

Policies





- Summarises policies
- Number of days until policy renewal
- Group by month, provider, etc.

Overdue

OUTSTANDING
\$3,791.74
\$2,723.20
\$3,945.88
\$2,030.88
\$447.37
\$44.29
\$9.93
\$7.54
\$17.93

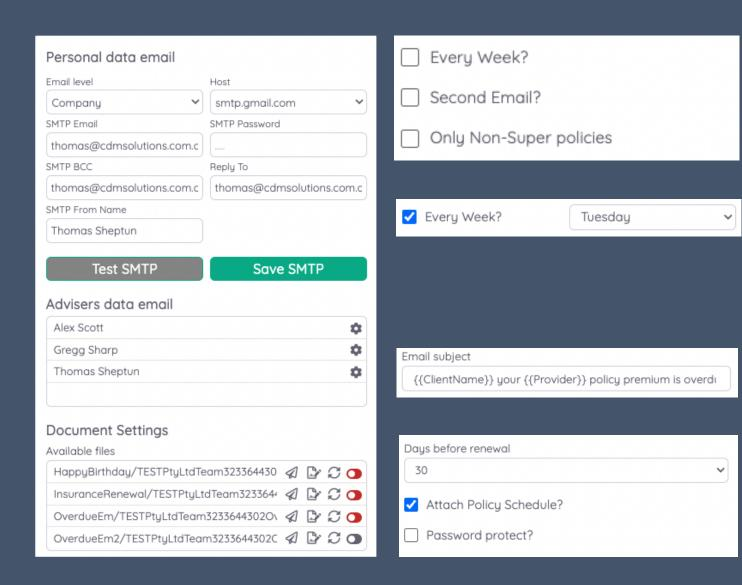
LAPSE DATE
20/10/2022
01/09/2022
31/08/2022
31/08/2022
10/09/2022
17/09/2022
17/09/2022
17/09/2022
19/09/2022

PAY METHOD
Billing Notice
Direct Debit
ROLLOVER

EMAIL
All emails sent

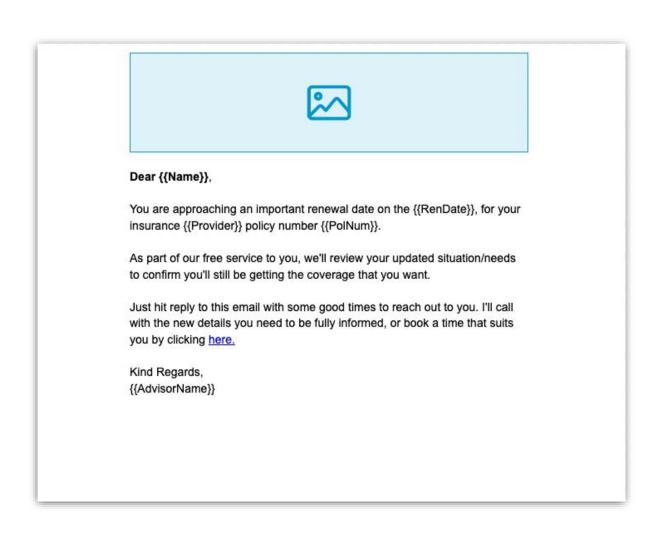
- See clients who didn't pay in time
- Used to send automatic emails

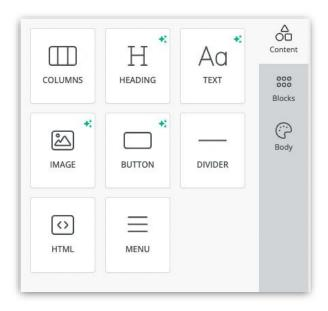
Automatic emails



- Remind clients to renew a policy
- Notify if a policy is overdue
- Birthday greeting emails

Emails customisation

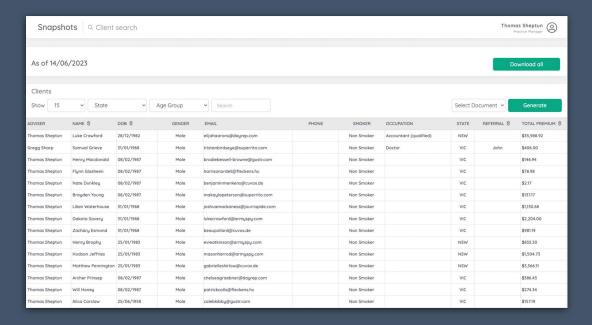




Add text, images and more

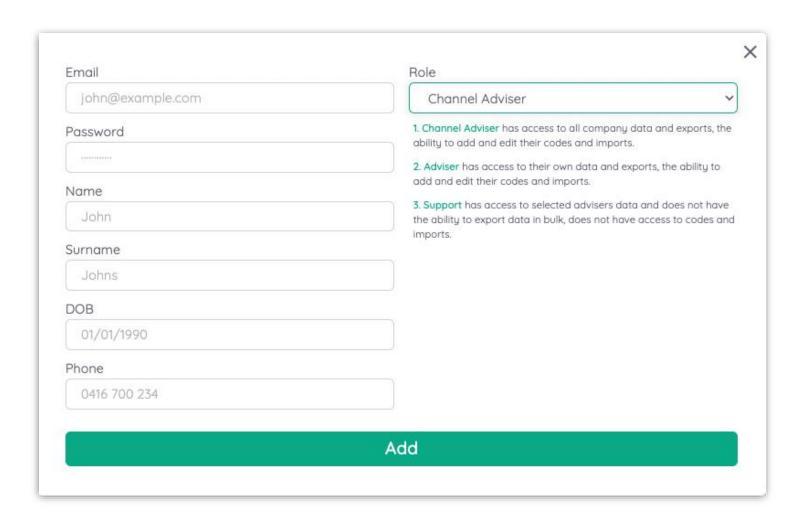
Archive

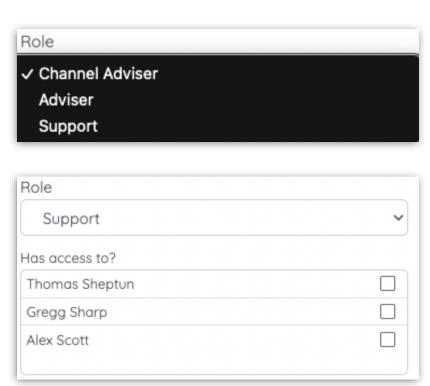




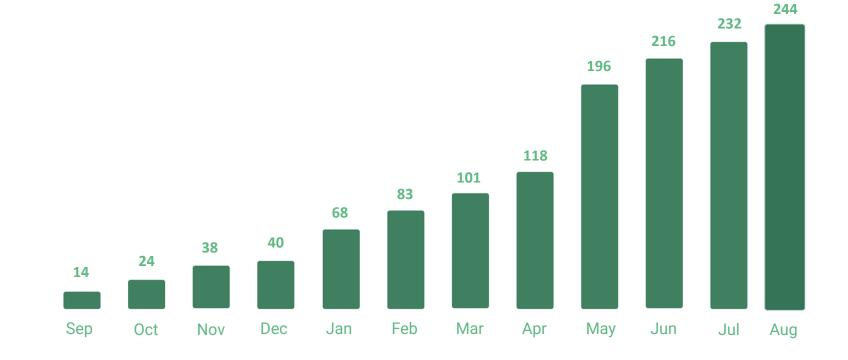
- Archived twice a month
- Ability to view past data
- Export in different formats

Users management





Number of Practices



474 clients per practice on average

115,656 clients overall

\$401 000 002 premiums under management

Thank you. Questions?